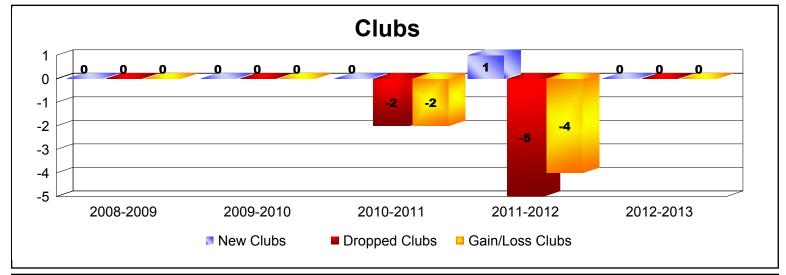
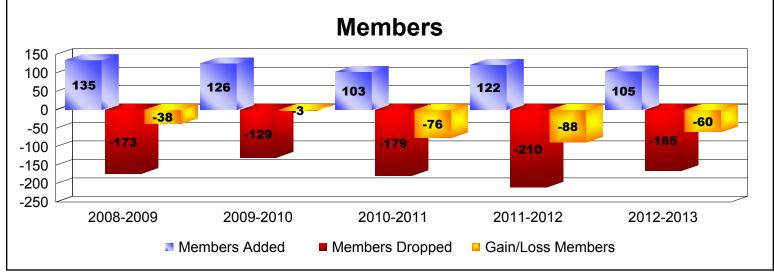
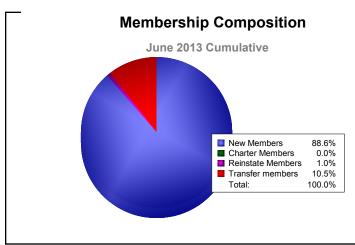
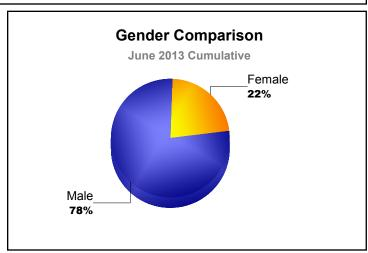
District 5 SKN As of June 2013 Cumulative

Year	New Clubs	Dropped Clubs	Gain/ Loss Clubs	New Members	Charter Members	Reinstate Members	Transfer Members	Total Member Added	Total Members Dropped	Gain/ Loss Members
2008-2009	0	0	0	108	0	6	21	135	-173	-38
2009-2010	0	0	0	114	0	4	8	126	-129	-3
2010-2011	0	-2	-2	77	0	19	7	103	-179	-76
2011-2012	1	-5	-4	88	20	8	6	122	-210	-88
2012-2013	0	0	0	93	0	1	11	105	-165	-60
Average	0	-1	-1	96	4	8	11	118	-171	-53









MBR0065 Page 1 of 1 9/12/2013 11:21:08AM